## Can drawing enhance your power of observation?



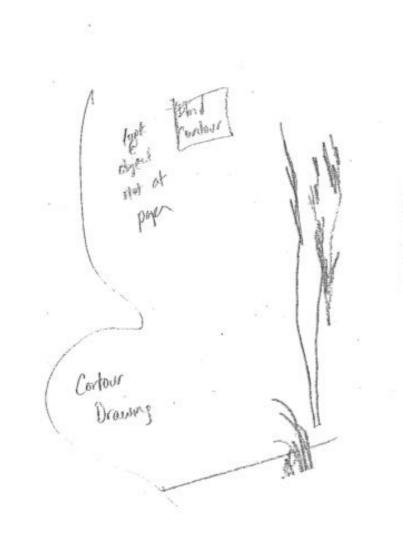
"The real magic of discovery lies not so much in finding new landscape as in having new eyes." -Marcel Proust



# • Contour Drawing:

- 1. Select a leaf or twig and observe it for a few minutes.
- 2. Concentrate on this small part for a minute or so.
- 3. Now put your pencil on your paper and <u>without looking at your</u> <u>paper</u> and <u>without lifting your pencil</u>, trace the object in great detail. Do this for two minutes, in other words "take your time."

### Student Work:





# • Gesture Drawing:

Here you are trying to capture the essence of the object.

as the state the the serve

1. Using the same object, now sketch it in 5 seconds. (Hints: hold the pencil about in the middle and hold it loosely)


2. Using the same object, now sketch it in 15 seconds.

3. Now sketch it a third time, for 30 seconds (you may be impressed by the quality of the drawing and remember, it was done in 30 seconds!)

STRAFF & ANTES

#### Student Work:

HARD TALLES AND A THE AND SHE THE ME STORE THAT



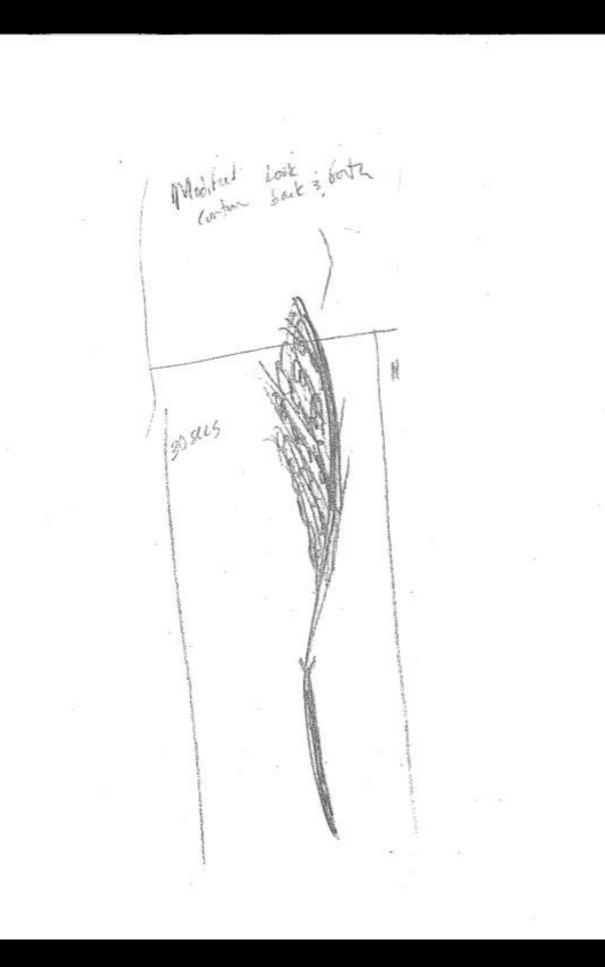




- Now move away from your object and take 3 minutes to draw it from memory. Try to concentrate on only one or two things (texture, color, form, space, etc.).
- 2. Hopefully, now you realize that you can sketch objects in nature, the key is observing.












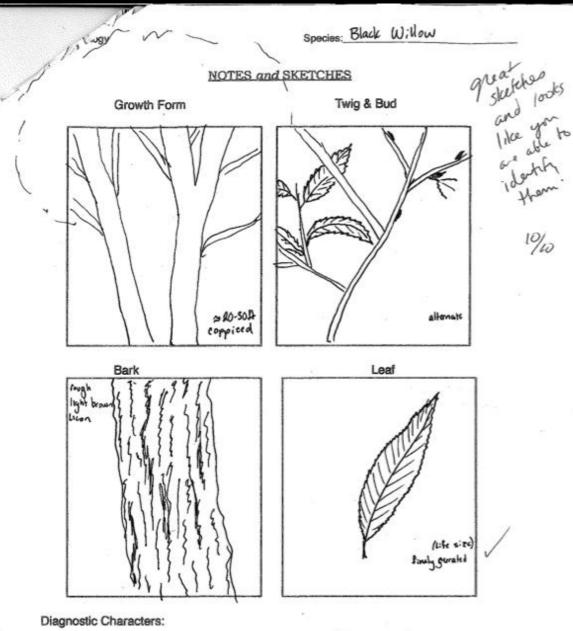
#### Student Work:



Diagnostic Characters:

Ecology:

Additional notes & sketches:




- 55

Ecology:

Additional notes & sketches:



### Resources:



Leslie, C.W. & Roth. C.E. (2000). Keeping a Nature Journal. Storey Books, North Adams, MA.



• "I have learned that what I have not drawn, I have never really seen, and that when I start drawing an ordinary thing, I realize how extraordinary it is...'

-Frederick Franck, The Zen of Seeing